3M Personal Safety



3M[™] Speedglas[™] 9100FX Air Welding Helmet



3M™ Speedglas™ 9100FX Air Welding Helmet

Comfort sweatband, pkg of 3

9100 FX head cover small

9100 FX head cover large

Speedglas 9100 FX Air Welding Headtop for respiratory protection

3M[™] Speedglas[™] 9100FX Air Welding Helmet accessories and spare parts

To optimise the effective lifetime of your welding equipment and avoid the additional cost of replacement, regular maintenance is important.

Before Use

- Inspect inner and outer protection plates, visor and filter glass. Replace if cracked, pitted or scratched
- Ensure low battery indicator is not flashing
- Inspect headband. Replace if damaged
- Inspect helmet for cracks. Replace if necessary
- Verify the sweatband is in place. Replace if necessary
- Ensure face seal is in place and free from splits and tears
- Confirm air duct tubing is undamaged
- Replace any accessories used as necessary
- Check that the sensors on the welding filter are clean and uncovered

After Use

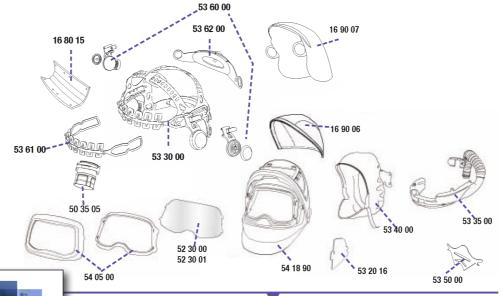
- Clean with cloth dampened with a mild solution of detergent and luke warm water
- The face seal can be removed for additional cleaning
- Store in a dry, clean area / locker away from direct sunlight, high temperatures and solvents

Ordering Consumables, Repair Parts and Accessories

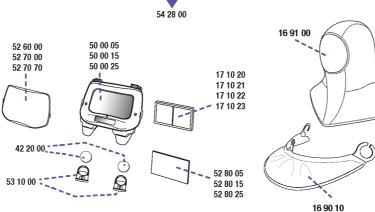
To request a quote or place an order for these items, please contact your 3M Approved Distributor.


Further Information and Advice

If you require additional guidance on the Care and Maintenance of your 3M Welding Equipment, please contact the Helpline or your local 3M representative.











3M Personal Safety Division 3M United Kingdom plc 3M Centre

Cain Road, Bracknell Berkshire RG12 8HT Tel: 0870 60 800 60 www.3M.co.uk/Safety **3M Ireland Limited**The Iveagh Building

The Park
Carrickmines
Dublin 18
Tel: 1 800 320 500

17808
3M, Speedglas and Adflo are trademarks of 3M Company Please recycle. Printed in UK.

© 3M 2014. All rights reserved.

REPLACE ALL DAMAGED PARTS IMMEDIATELY TO ENSURE CORRECT LEVELS OF PROTECTION



9100 product carry bag

CH9100FXAIRWCMP

To download this poster please visit: www.3M.co.uk/maintenancepack or scan the QR code



79 01 01

3M Part No

54 28 00

16 80 15

16 90 06

16 90 07